Manuals+

User Manuals Simplified.



MARLEY EM-JH151-SB Positive Vibration XL ANC User Guide

Home » MARLEY » MARLEY EM-JH151-SB Positive Vibration XL ANC User Guide



Contents [hide

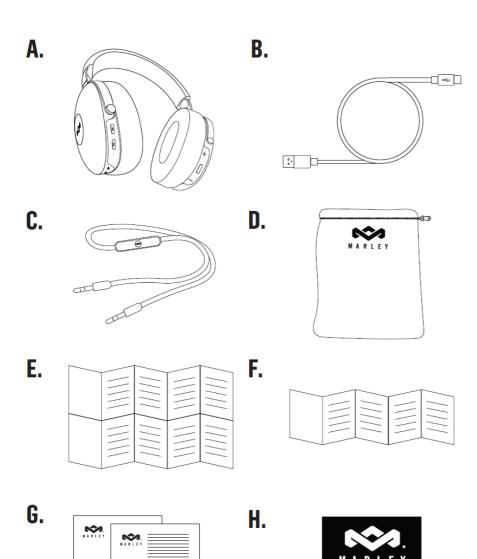
- 1 MARLEY EM-JH151-SB Positive Vibration XL ANC
- 2 INSIDE THE BOX
 - 2.1 LEGEND
- **3 COMPONENTS**
 - 3.1 LEGEND
- **4 STATUS & LIGHT INDICATIONS**
- **5 POWER ON/OFF**
- **6 PAIR DEVICE**
- **7 PAIR NEW DEVICE**
- **8 CLEAR PAIRING**
- 9 MUSIC CONTROL
- 10 MAKE/END PHONE CALLS
- 11 ACCEPTING/REJECTING PHONE CALLS
- 12 3.5 STEREO LINE IN JACK
- 13 CHARGING
- **14 CABLE FUNCTIONALITY**
 - 14.1 LEGENDS & ACTIONS
- **15 ANC ACTIVATION**
- **16 COMPLIANCE INFO**
 - **16.1 POSITIVE VIBRATION XL ANC**
- 17 File Downloads
- 18 References
- 19 Related Manuals



MARLEY EM-JH151-SB Positive Vibration XL ANC



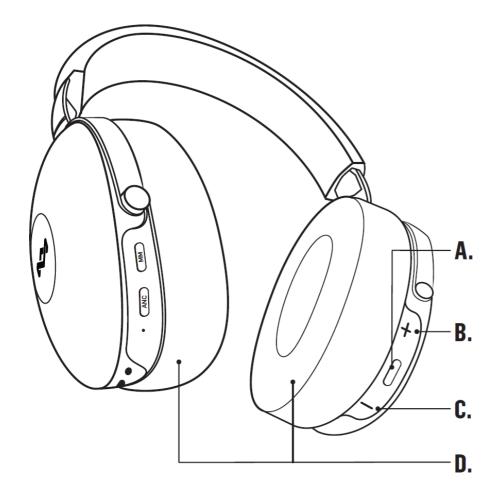
INSIDE THE BOX



LEGEND

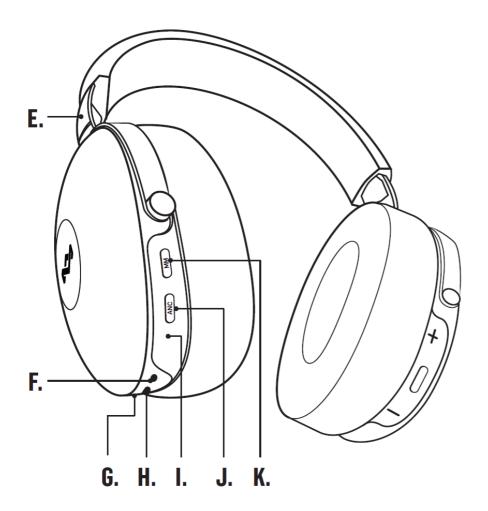
- A. Headphones
- B. Charging Cable (USB-C to USB-A)
- C. Aux Cable With Microphone and 1-Button Remote
- D. Stash Bag
- E. Warranty Information
- F. Quick Start Guide
- G. Welcome Cards
- H. Sticker

COMPONENTS



LEGEND

- A. Power On/Power Off + Play/Pause + Make/End Phone Calls
- B. Volume Up/Track Forward
- C. Volume Down/Track Backward
- D. Earcups
- E. Headband Adjustment
- F. 3.5mm Line In Port
- G. LED Indicator
- H. USB-C Charging Port
- I. ANC Indicator
- J. ANC Mode
- K. Monitor Mode



STATUS & LIGHT INDICATIONS

STATUS



Low Power



Charging



Pairing Mode

\$

Bluetooth® Not Connected

Bluetooth® Connected

6

Phone Call

LED INDICATION



Blinking



0n



Fast Blinking



Fast Blinking

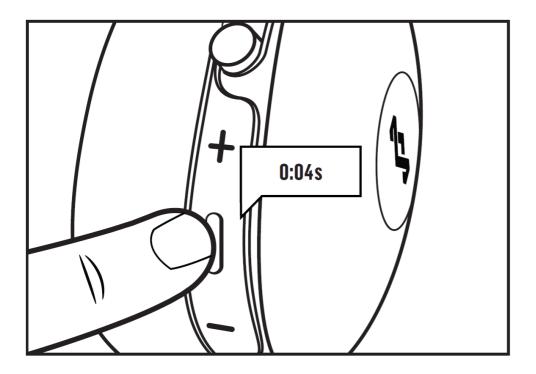


Slow Flash

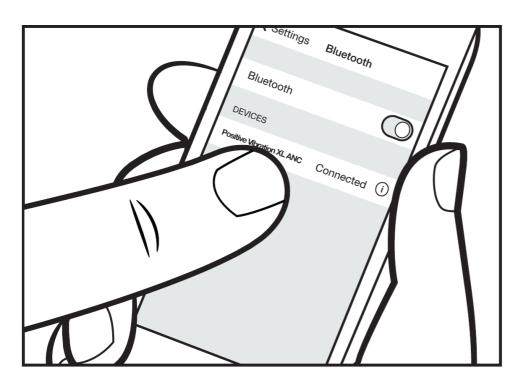


Slow Flash

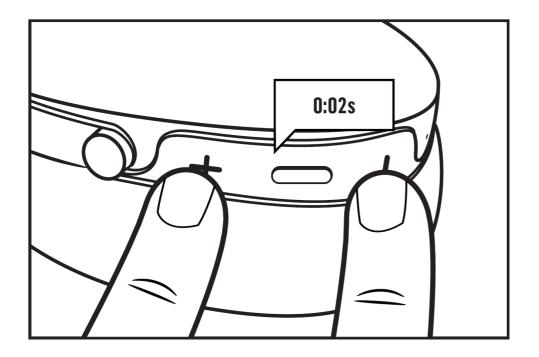
POWER ON/OFF



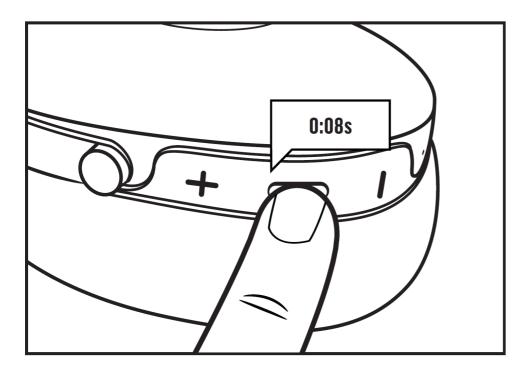
PAIR DEVICE



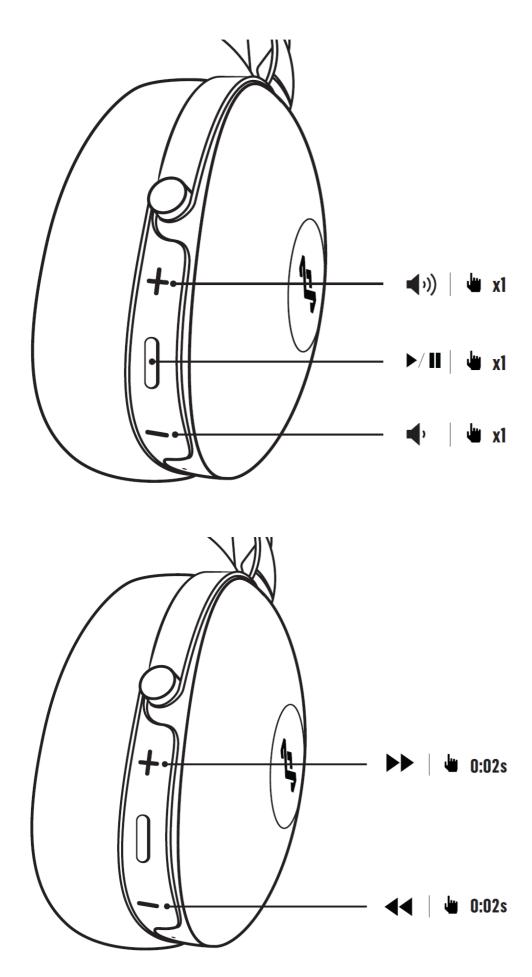
PAIR NEW DEVICE



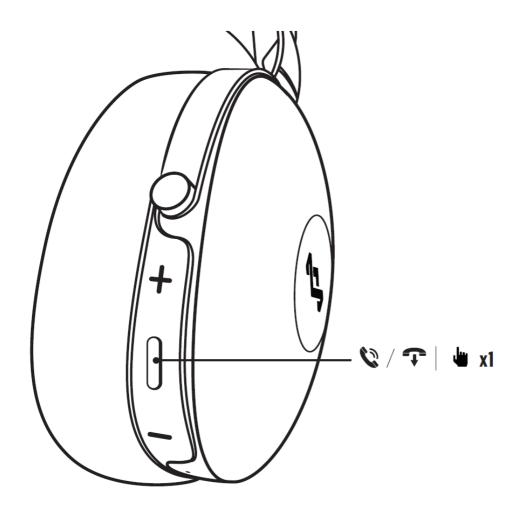
CLEAR PAIRING



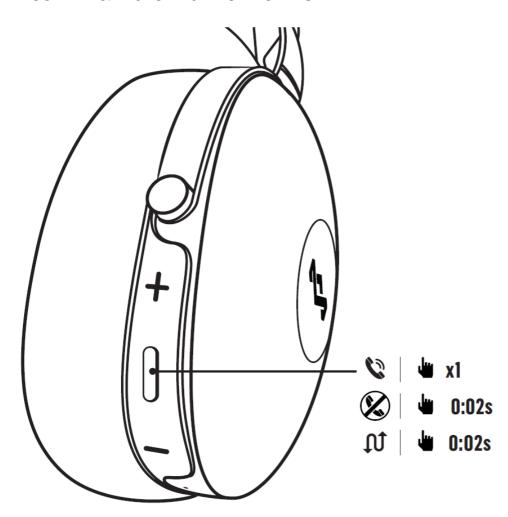
MUSIC CONTROL



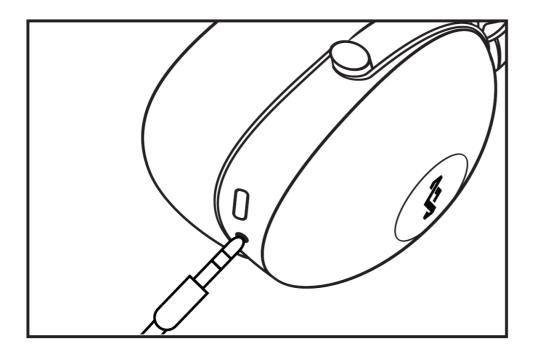
MAKE/END PHONE CALLS



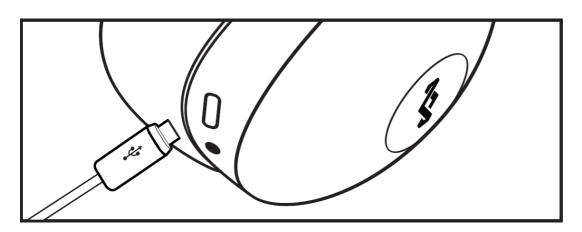
ACCEPTING/REJECTING PHONE CALLS



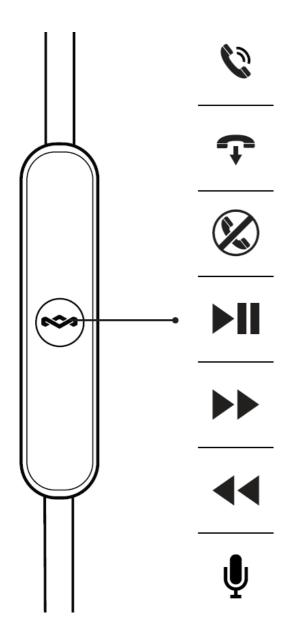
3.5 STEREO LINE IN JACK



CHARGING



CABLE FUNCTIONALITY



LEGENDS & ACTIONS

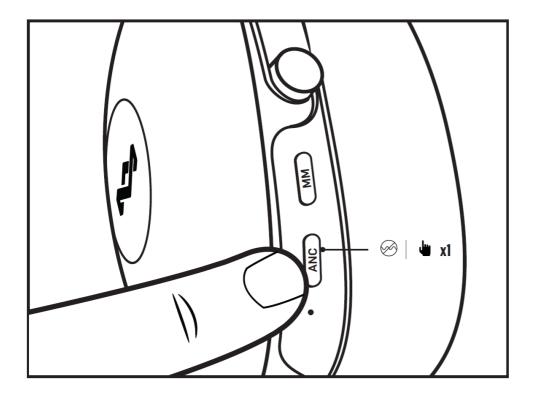
LEGEND

- Answer Call
- T End Call
- Reject call
- ▶**II** Play/Pause
- ▶▶ Forward Track
- **◀** Backward Track
- ♣ Voice Siri/Google

ACTION

- ₩ x1
- ₩ x1
- **0:02s**
- ₩ x1
- ₩ x2
- ₩ x3
- **₩** 0:03s

ANC ACTIVATION



COMPLIANCE INFO

POSITIVE VIBRATION XL ANC

READ ALL INSTRUCTIONS BEFORE USE AND SAVE THESE INSTRUCTIONS FOR FUTURE REFERENCE.

This equipment has been tested and found to comply with the limits for a Class B digital device, pursuant to part 15 of the FCC Rules. These limits are designed to provide reasonable protection against harmful interference in a residential installation. This equipment generates, uses and can radiate radio frequency energy and, if not installed and used in accordance with the instructions, may cause harmful interference to radio communications. However, there is no guarantee that interference will not occur in a particular installation. If this equipment does cause harmful interference to radio or television reception, which can be determined by turning the equipment off and on, the user is encouraged to try to correct the interference by one or more of the following measures:

- Reorient or relocate the receiving antenna.
- Increase the separation between the equipment and receiver.
- Connect the equipment into an outlet on a circuit different from that to which the receiver is connected.
- Consult the dealer or an experienced radio/TV technician for help.

This device complies with FCC radiation exposure limits set forth for an uncontrolled environment. This device complies with Part 15 of the FCC Rules. Operation is subject to the following two conditions: (1) this device may not cause harmful interference, and (2) this device must accept any interference received, including interference that may cause undesired operation.

FCC RF EXPOSURE STATEMENT:

This transmitter must not be co-located or operating in conjunction with any other antenna or transmitter.

CAUTION!

Any changes or modifications not expressly approved by the party responsible for compliance could void the user's authority to operate the equipment.

ISEDC STATEMENT

This device complies with Innovation, Science, and Economic Development Canada license-exempt RSS standard(s). Operation is subject to the following two conditions: (1) this device may not cause interference, and (2) this device must accept any interference, including interference that may cause undesired operation of the device. The device complies with RF exposure guidelines, users can obtain Canadian information on RF exposure and compliance.

This Class B digital apparatus complies with Canadian ICES-003.

ISEDC RF EXPOSURE STATEMENT:

The device is compliance with RF exposure guidelines, users can obtain Canadian information on RF exposure and compliance.

BATTERY REPLACEMENT STATMENT IN EUROPE

Your Positive Vibration XL ANC includes a rechargeable battery designed to last the lifetime of the product. In the unlikely event that you should require a replacement battery, please contact Customer Relations who will supply details of the warranty and out-of-warranty replacement battery service.

BATTERY DIRECTIVE

This symbol indicates that batteries must not be disposed of in the domestic waste as they contain substances which can be damaging to the environment and health. Please dispose of batteries in designated collection points.

WEEE EXPLANATION

This indicates that this product should not be disposed with other household wastes throughout the EU. To prevent possible harm to the environment or human health from uncontrolled waste disposal, recycle it responsibly to promote the sustainable reuse of material resources.

Hereby, FKA Brands Ltd, declares that this radio equipment is in compliance with the essential requirements and other relevant provisions of Directive 2014/53/EU. A copy of the Declaration of Conformity can be obtained from www.thehouseofmarley.co.uk/declaration-of-conformity

Marley and the Marley logo are registered trademarks of Fifty-Six Hope Road Music Limited and the use of such marks by House of Marley is under license. The Bluetooth® word mark and logos are registered trademarks owned by Bluetooth® SIG, Inc. and any use of such marks by House of Marley is under license.

Operating frequency bands: 2402 – 2480MHz Max Power Transmitted: <4dbm for BT

DISTRIBUTED BY:

House of Marley, LLC 3000 N Pontiac Trail Commerce Township, MI 48390 USA

Distributed in Europe by FKA Brands Ltd., Somerhill Business Park, Five Oak Green Rd. Tonbridge, Kent TN11 0GP, UK.



File Downloads



References

- Mouse of Marley Bluetooth Speakers, Headphones & Earbuds inspired by Bob Marley
- Bob Marley
- Mouse of Marley | Bluetooth Speakers, Headphones & Earbuds inspired by Bob Marley
- Marley Instruction Books | House of Marley
- Bluetooth® Trademark

Related Manuals

- 1. MARLEY EM-JA019-SB Bluetooth Wireless Speakers Instruction Manual INSTRUCTION MANUAL GET TOGETHER DUO Click on or scan the...
- 2. MARLEY Rebel EM-JE121 User Guide Rebel EM-JE121 QUICK START GUIDE REBEL ATTENTION: PLEASE READ QUICK...
- 3. MARLEY Get Together Duo User Guide MARLEY Get Together Duo ATTENTION: PLEASE READ QUICK START GUIDE...
- 4. MARLEY EMJA019 Mini Portable Bluetooth Speaker User Guide EMJA019 Mini Portable Bluetooth Speaker COMPONENTS Components / Components / ...
- 5. MARLEY Get Together Duo Bluetooth Bookshelf Speakers Instruction Manual MARLEY Get Together Duo Bluetooth Bookshelf Speakers Instruction Manual BEFORE...
- 6. PAC Audio Factory ANC Module Bypass Harness ANC-CH01 User Manual User Manual PAC Audio Factory ANC Module Bypass Harness ANC-CH01...